revision:

Jun 2013 date:



A —

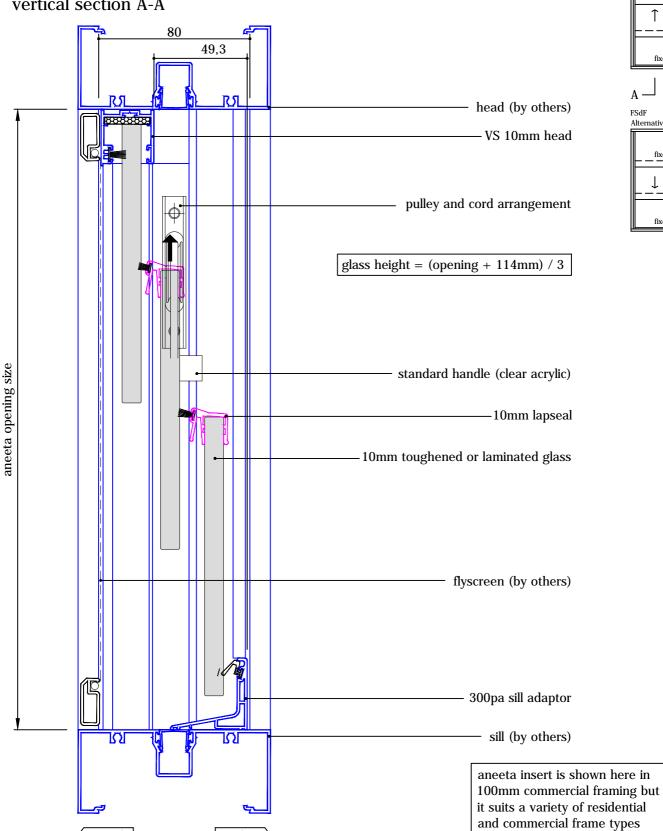
fixed

Alternative Option

fixed

3 pane servery 10mm sashless double hung in alum frames (middle pane moving - medium box)

with aluminium covers vertical section A-A



inside

outside

drawing: VS 3P10 FSF A h - medium box

revision:

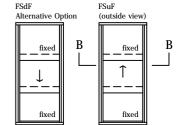
date: Jun 2013

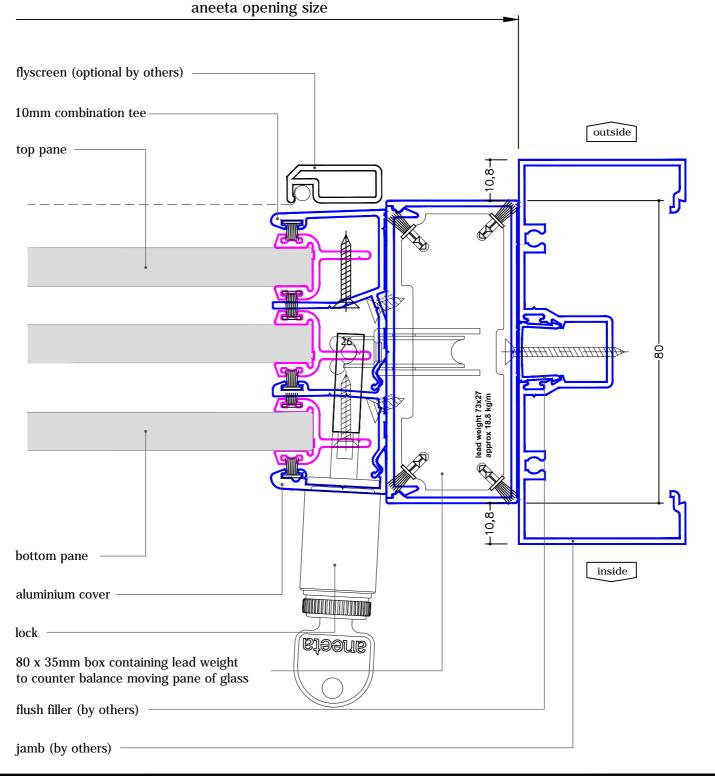


3 pane servery 10mm sashless double hung in alum frames (middle pane moving - medium box)

with aluminium covers horizontal section B-B

glass width = opening - 110mm





revision:

Jun 2013 date:



A —

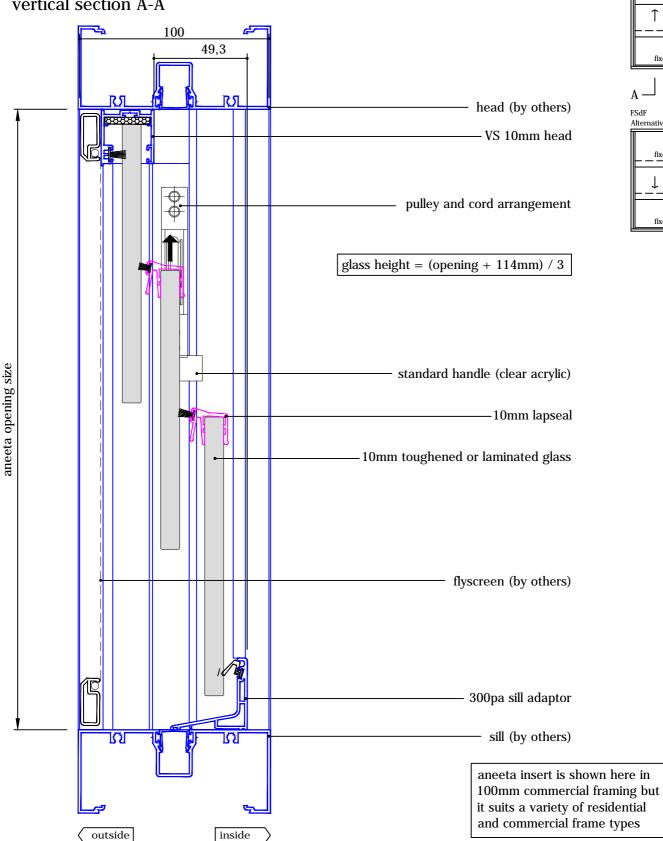
fixed

Alternative Option

fixed

3 pane servery 10mm sashless double hung in alum frames (middle pane moving - large box)

with aluminium covers vertical section A-A



drawing: VS 3P10 FSF A h - large box

revision: 2

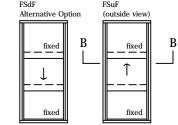
date: Jun 2013

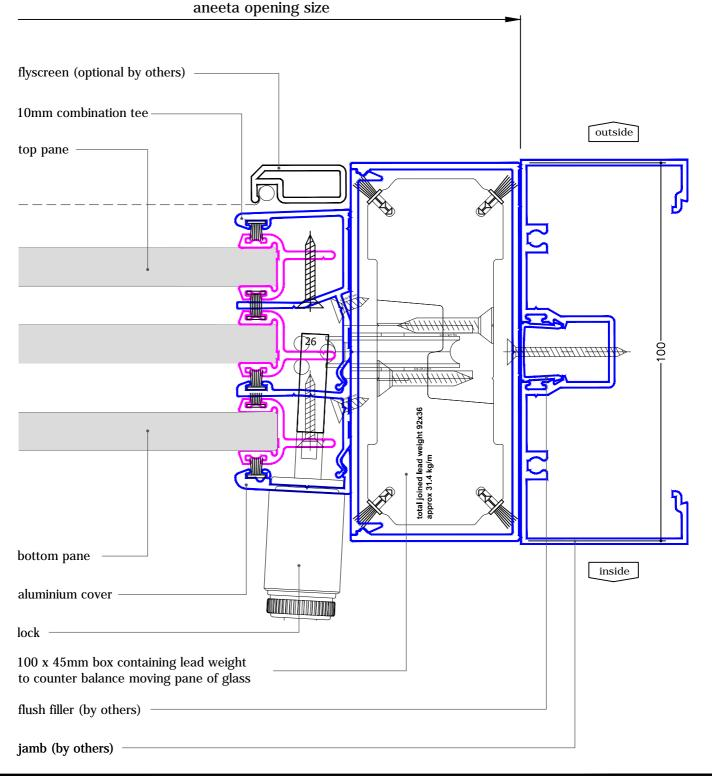


3 pane servery 10mm sashless double hung in alum frames (middle pane moving - large box)

with aluminium covers horizontal section B-B

glass width = opening - 130mm





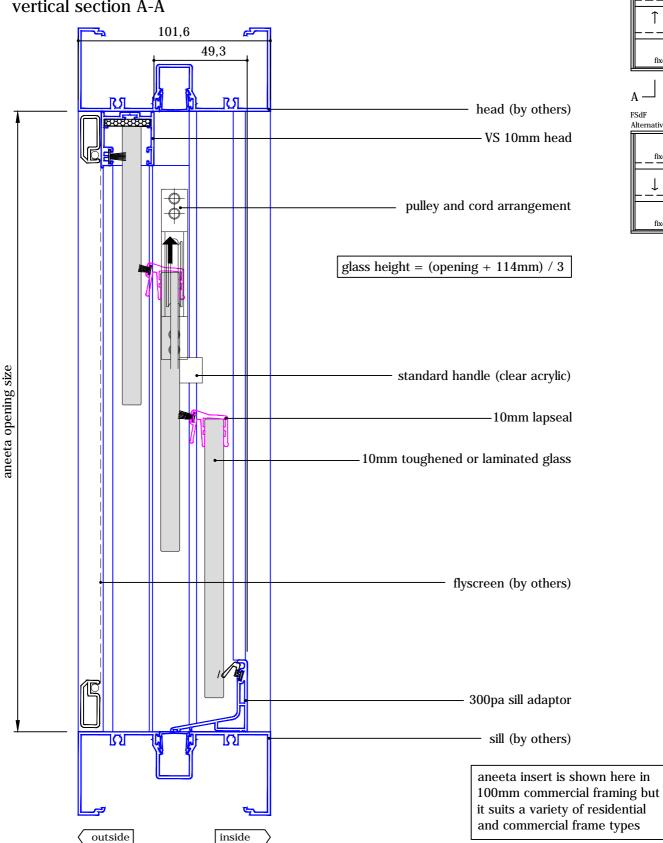
revision:

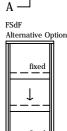
Jun 2013 date:



3 pane servery 10mm sashless double hung in alum frames (middle pane moving - extra large box)

with aluminium covers vertical section A-A





drawing: VS 3P10 FSF A h - extra large box

revision:

date: Jun 2013



3 pane servery 10mm sashless double hung in alum frames (middle pane moving - extra large box)

with aluminium covers horizontal section B-B

glass width = opening - 192mm

